Corporate Travel Risk Management

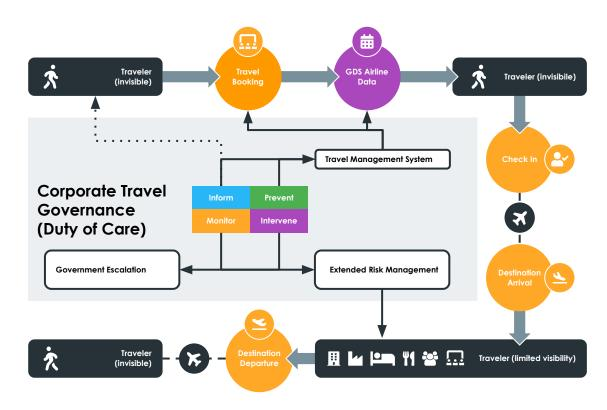
How advanced analytics can help (re)establishing trust in business travel

Challenge: Traveller Invisibility

Biggest challenge for corporates and their employees is to understand the direct and indirect risk associated with traveling under constrained situations like COVID-19.

Thus the need to **understand an employees travel path**; hence
whether, where from and where to
they are traveling. Ideally also the
purpose and what that means from
a corporate as well as employee risk
exposure perspective.

Ultimately allowing corporates to deploy and enforce corporate travel policies in a more risk aware manner.





Typical corporate questions and pain points

- Where are our employees?
- What restrictions do we have to consider per site or country?
- How can we maximize travel safety?
- How can we enforce corporate travel policies?
- What is the risk a travelling employee is exposed to?
- What risk does that employee expose to the company, customers and coworkers, alike?

- Given the current situation, is the travel time an obstacle? Can this be shortened somehow?
- How can employees be motivated to go on business trips again?
- Do we have appropriate insurance cover?
- Are our guidelines and due diligence in line with existing insurances? In such circumstances, is the trip covered by insurance?

How can we tame the tidal wave of ever changing government policies, dynamically adapt our corporate rules and actively manage travel risk, respectively?



Integrated Travel Risk Management

Travel Risk Management



Single integrated travel risk view (employee / corporate) means to integrate all data sources:

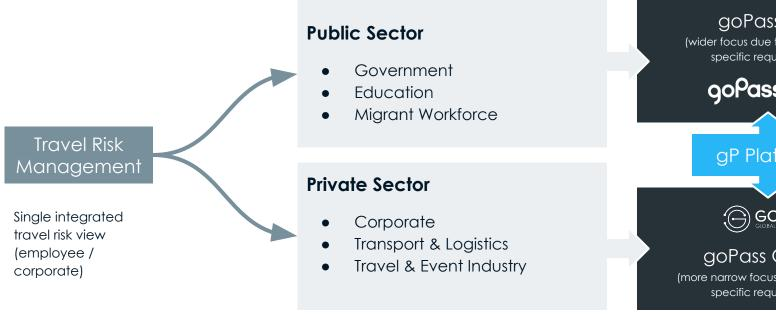
- Corporate data (itinerary, policies)
- Country, state, county, city policy, health and risk data
- Hospitality
- Aviation

Becoming millions of data points to integrate and correlate for risk integrated management

Not only daily, but also in near real-time



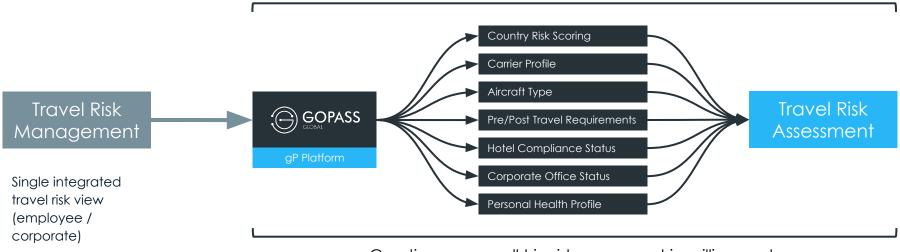
Different requirements, yet overlapping





Travel Risk Assessment

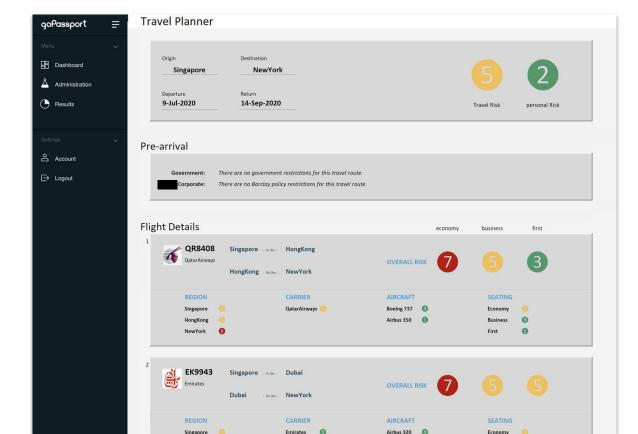
goPass Global and the underlying gP Platform provide an end-to-end view of all the aspects of an employee's trip and their risk of exposure in the cycle of travel.



Creating an overall trip risk assessment in milliseconds



A single view output - Pre-Travel planner

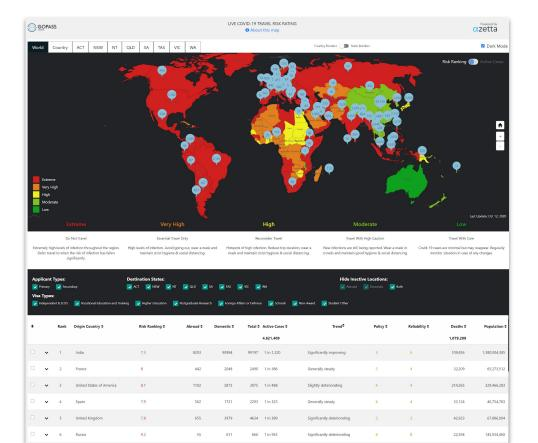


Pre-Travel example of how a risk assessment can be provided to an employee inside the corporate travel booking portal.

Alternatively standalone and complementary to any means of travel booking when no integrated travel management platform is available.



Country Console



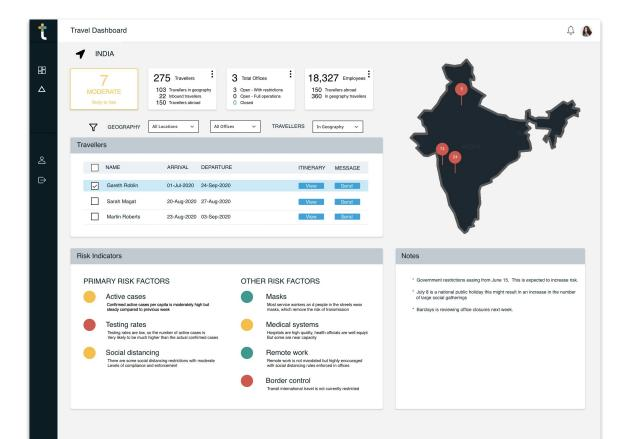
Providing a corporate view with an instant status of ALL employees currently engaged in corporate travel.

- Overall traveller profile status, by country, by risk.
- 2. Drill down to Individual traveller / countries / offices
- By routes and status (In transit / arrived / complete)
- 4. Compromised employee management
- 5. Bespoke reporting
- 6. API for messaging / escalation into company Risk Control Center

Try the public <u>live risk map</u> (<u>with AU students</u>)



Country Detail



1. Specific Country Detail

- Country Status
- Country Conditions and social profile

2. Employee Travellers

- Totals
- Individuals details
- Messaging capability
 - Country Travellers
 - Individuals

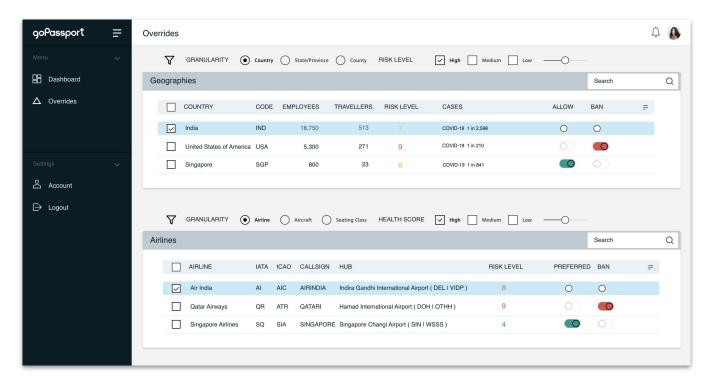
3. Country Office Profile

- Open / Close Status
- Restrictions
- Visiting policy

4. Compromised employee management



Corporate Travel Policy Management

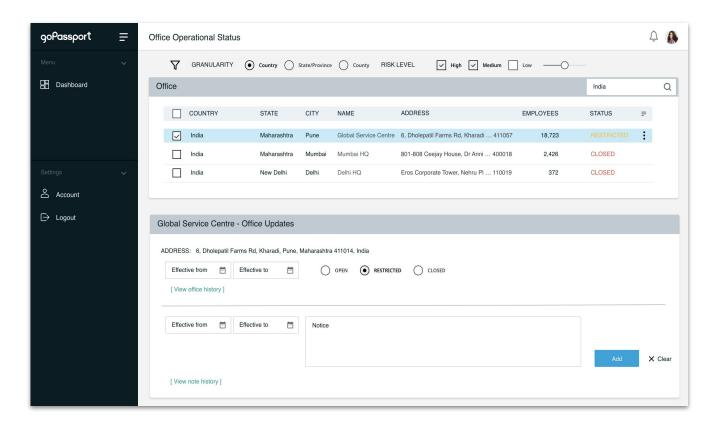


Rules Based Exclusion / Inclusion Listing

- Contracted Approved Airlines
- Risk based filtering
 - Destination
 - Airline
 - Route
- Corporate
 Corporate
 benchmarks for risk
 threshold
- Warning / Care status management



Office Policy Management



Office as part of the employee itinerary

- Integrate Office as part of singleview
- Provide status
 - Open
 - Closed
 - Access under conditions
- Reflect Office COVID-19 operating policies
- Record policy compliance and status.
- provide medical recommendations as well



Personalised Travel Health Risk

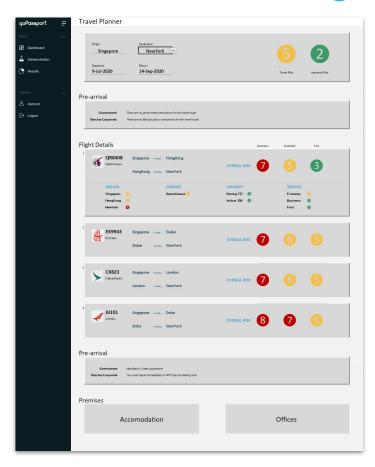
Personal Risk Rating				
AGE?	O <21 (21-30	31-40 • 41-50 51-60 > 60	
RESPIRATORY ISSUES?	Yes (● No	Asthma or other respiratory issues requiring medication	
DO YOU SMOKE?	Yes (● No		Take care
DIABETES?	Yes (● No	Type 1 or type 2 diabetes	0 "
OVERWEIGHT?	Yes (● No	Body Mass Index > 30 [Calculate]	Caution
CARDIAC DISEASE?	Yes (● No	Heart attack, heart failure or cardiomyopathy	Rethink
IMMUNOCOMPROMISED?	Yes (● No	Immunocompromising disease or associated medication	Hemink
NEURODEGENERATIVE DISEASE?	Yes (● No	Motor neurone, parkinson's, multiple sclerosisosis or similar disease	
COVID-19 ANTIBODY?	Yes (● No	Have you had a positive antibody test in the last 6 months [Info]	

As a separate tool on the portal - personal exposure risk

- Separate tool
- No data privacy concerns
- Used in conjunction with trip risk



Travel Risk Management Scope



Integrated travel risk view for corporates and their employees alike

Data product to integrate into existing travel, corporate risk and emergency management solutions

Alternatively to complement existing solutions as a stand alone tool





Email | Linkedin